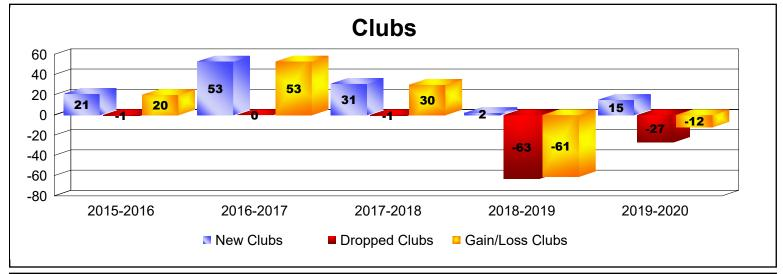
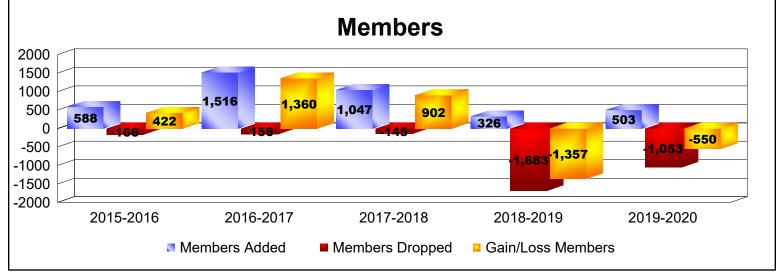
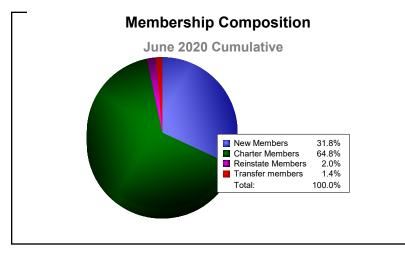
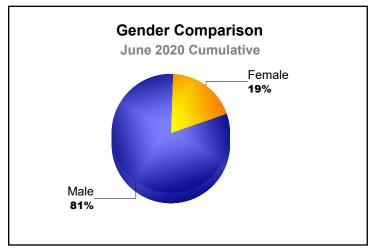
District 315B1 As of June 2020 Cumulative

Year	New Clubs	Dropped Clubs	Gain/ Loss Clubs	New Members	Charter Members	Reinstate Members	Transfer Members	Total Member Added	Total Members Dropped	Gain/ Loss Members
2015-2016	21	-1	20	162	425	1	0	588	-166	422
2016-2017	53	0	53	448	1061	5	2	1516	-156	1360
2017-2018	31	-1	30	380	642	20	5	1047	-145	902
2018-2019	2	-63	-61	225	77	24	0	326	-1683	-1357
2019-2020	15	-27	-12	160	326	10	7	503	-1053	-550
Average	24	-18	6	275	506	12	3	796	-641	155









MBR0065 Page 1 of 1 7/7/2020 3:42:50AM